
## SEATLOUD




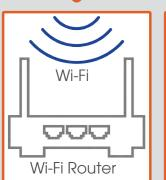
## One device for END USERS and PROFESSIONAL needs



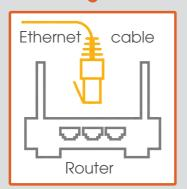


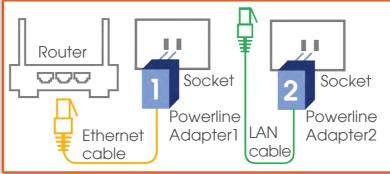
UNIVERSAL for ALL Electronic Control Units DG series 230Vac - 110Vac - 24Vdc













units with revision

Firmware 2.0 and later

## **PROFESSIONAL INSTALLER**



number of the menù that

you want in the search bar

- With your device you can program our Control
  Units and receive the diagnostic on time by e-mail
- Maintenance setting (set number of cycles)
- You will have a total overview of events an access with timetable like an access control
- Possibility to assign the remote control to several end users

